

SBLD4060CL

SCHOTTKY BARRIER

RECTIFIERS

40 AMPERES

60VOLTS

Switchmode Schottky Barrier Power Rectifiers

Using the Schottky Barrier principle with high temperature operation metal. The properitary barrier technology allows for reliable operation up to 150° C junction temperature. Typical application are in switching Mode Power Supplies such as adaptators, Photovoltaic Solar cell protection,free-wheeling and polarity protection diodes.

Features

- * Ultra Low Forward Voltage.
- *Low Switching noise.
- * High Current Capacity
- *Low Power Loss & High efficiency.
- *150°C Operating Junction Temperature
- $\ast \, {\rm Low}$ Stored Charge Majority Carrier Conduction.
- * Plastic Material used Carries Underwriters Laboratory
- Flammability Classification 94V-O



* In compliance with EU RoHs 2002/95/EC directives

MAXIMUM RATINGS

Characteristic	Symbol	SBLD4060CL	Unit
Peak Repetitive Reverse Voltage Working Peak Reverse Voltage DC Blocking Voltage	V _{RRM} V _{RWM} V _R	60	V
RMS Reverse Voltage	V _{R(RMS)}	42	V
Average Rectifier Forward Current (per diode) Total Device (Rated V_R), T_C =125 $^\circ$ C	I _{F(AV)}	20 40	А
Peak Repetitive Forward Current (Rate V _R , Square Wave, 20kHz)	I _{FM}	40	А
Non-Repetitive Peak Surge Current (Surge applied at rate load conditions halfware, single phase, 60Hz)	I _{FSM}	500	А
Operating and Storage Junction Temperature Range	T _J , T _{stg}	-65 to +150	°C

THERMAL RESISTANCES

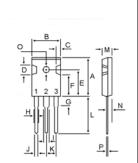
Typical Thermal Resistance junction to case(per diode) $R_{\theta j-c}$ 2.8 C/W	Typical Thermal Resistance junction to case(per diode)	$R_{\theta j\text{-}c}$	2.8	°C/w
---	--	--------------------------	-----	------

ELECTRICAL CHARACTERISTICS

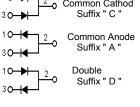
Characteristic	Symbol	SB	LD4060	CL	Unit
Maximum Instantaneous Forward Voltage (per diode)		Min	Тур.	Max.	
(I _F =0.1 Amp T _C = 25℃)	VF		0.25	0.28	V
(I _F =10 Amp T _C = 25℃)	۷F		0.44	0.48	v
(I _F =20 Amp T _C = 25℃)			0.52	0.60	
Maximum Instantaneous Reverse Current					
(Rated DC Voltage, $T_C = 25^{\circ}C$)	I _R		0.5		mA
(Rated DC Voltage, T_C = 100 $^\circ\!\mathrm{C}$)			30		







DIM	MILLIMETERS		
	MIN	MAX	
Α	20.63	22.38	
В	15.38	16.20	
С	1.90	2.70	
D	5.10	6.10	
Е	14.81	15.22	
F	11.72	12.84	
G	4.20	4.50	
н	1.82	2.46	
1	2.92	3.23	
J	0.89	1.53	
ĸ	5.26	5.66	
L	18.50	21.50	
Μ	4.68	5.36	
Ν	2.40	2.80	
0	3.25	3.65	
Р	0.55	0.70	



SBLD4060CL

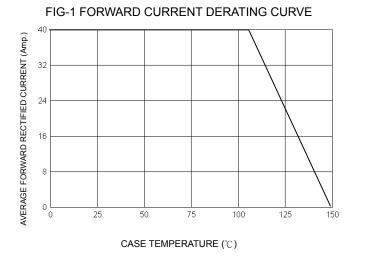
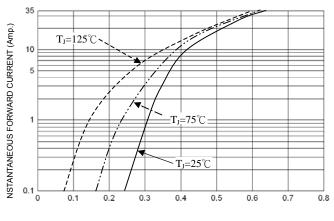


FIG-2 TYPICAL FORWARD CHARACTERISITICS



FORWARD VOLTAGE (Volts)

FIG-3 TYPICAL REVERSE CHARACTERISTICS 50 INSTANTANEOUS REVERSE CURRENT (mA.) **T**_J=100°C 10 T**J**=75℃ 1 **TJ**=25°C 0.1 0.01 L 0 20 40 60 80 100 120 140

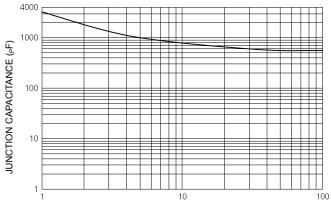
PERCENT OF RATED REVERSE VOLTAGE (%)

Every Darker of the second sec

FIG-5 PEAK FORWARD SURGE CURRENT

NUMBER OF CYCLES AT 60 Hz

FIG-4 TYPICAL JUNCTION CAPACITANCE



REVERSE VOLTAGE (Volts)